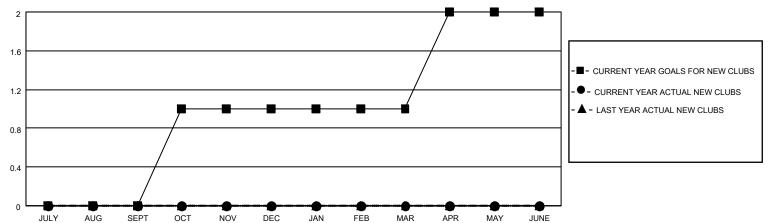
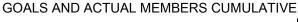
MONTHLY MEMBERSHIP PROGRESS REPORT

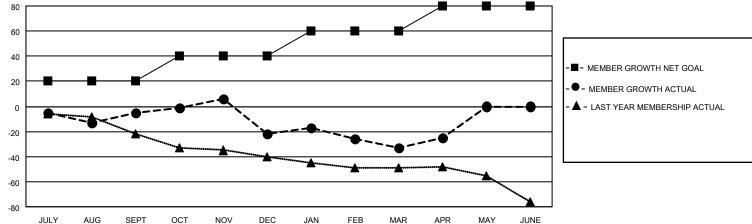
LOCATION CALIFORNIA

District 4 A3

Clubs RESULTS FOR 2021-2022				Members RESULTS FOR 2021-2022			
JULY/AUG/SEPT	0	0	0	JULY/AUG/SEPT	20	47	44
OCT/NOV/DEC	1	0	2	OCT/NOV/DEC	20	30	47
JAN/FEB/MAR	0	0	1	JAN/FEB/MAR	20	42	35
APR/MAY/JUNE	1	0	0	APR/MAY/JUNE	20	15	5







DROPPED CLUBS: 3		22 CLUBS OF 32 ADDED 1 OR MORE NEW MEMBERS	GENDER DISTRIBUTION		
		WORL NEW WEIWBERG	MALE 691 (66.12%)		
			FEMALE	354 (33.88%)	
DROPPED MEMBERS			NON BINARY	0 (0.00%)	
			PREFER NOT TO ANSWER	0 (0.00%)	
DECEASED	14				
CLUB CANCELLED	25	CLICK HERE FOR CUMULATIVE	TOTAL FAMILY UNIT MEMBERS 188		
OTHER	92	MEMBERSHIP DATA			
TOTAL	131		FAMILY MEMBERS PAYING HALF DUES 95		

Results as of: 4/30/2022